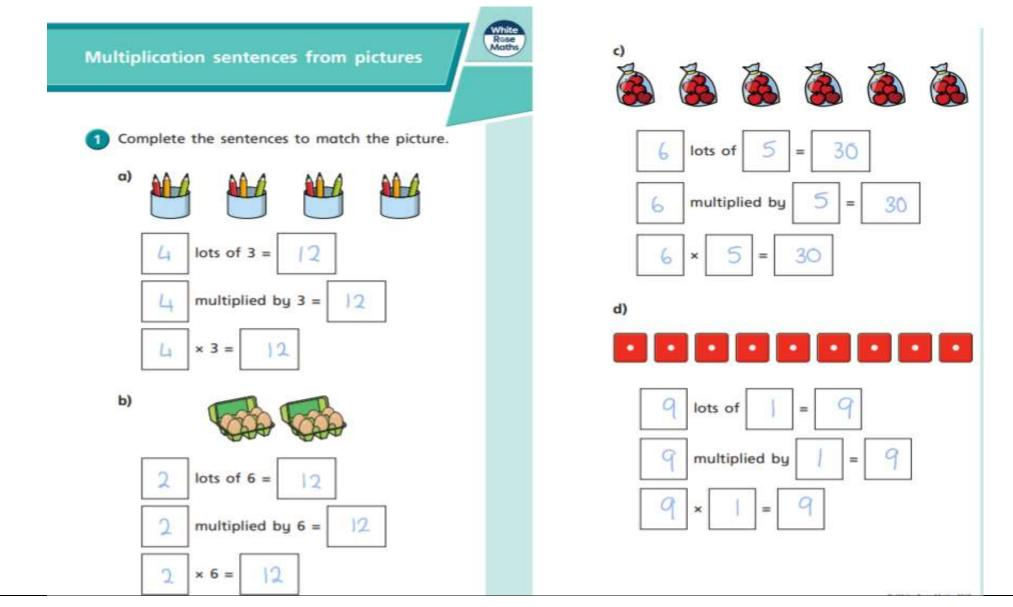
Year 2: Remote Learning Schedule Answers

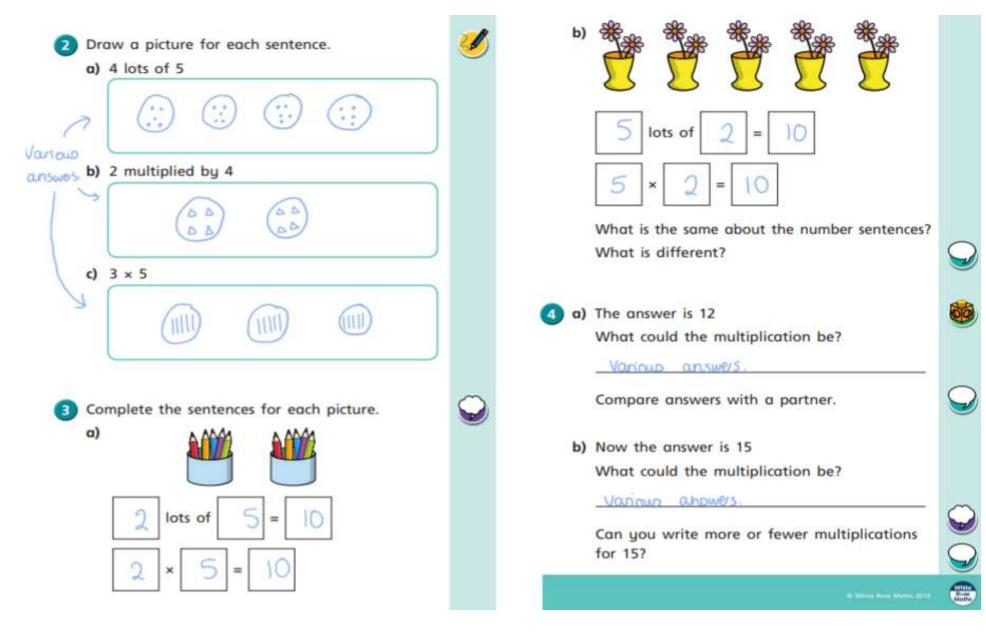
PONTEFRACT

Maths Lesson 1 - Answers



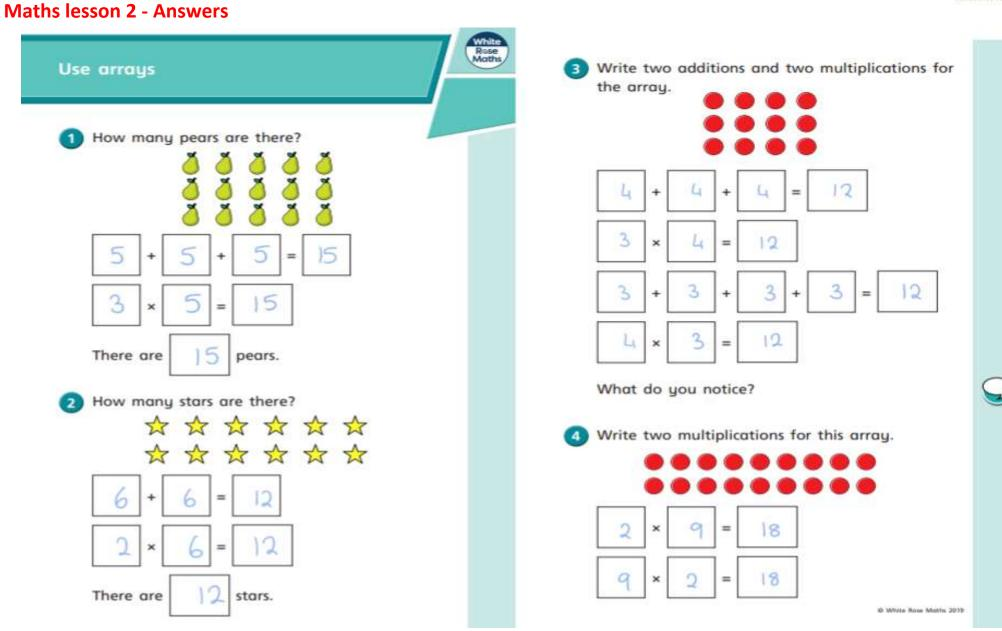






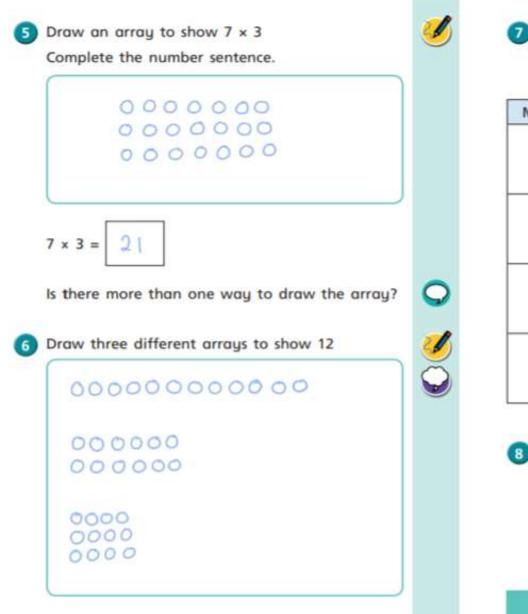












Draw dots to show each multiplication in two ways.

The first one has been done for you.

Multiplication	Array 1	Array 2	
3 × 8			
2 × 5			
4 × 9			
6 × 1			

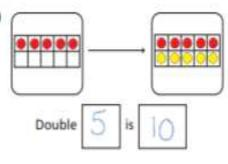
Can you see the multiplications 5 × 4 and 4 × 5 in the array?



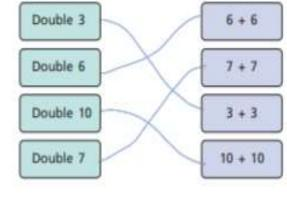
Talk about it with a partner.



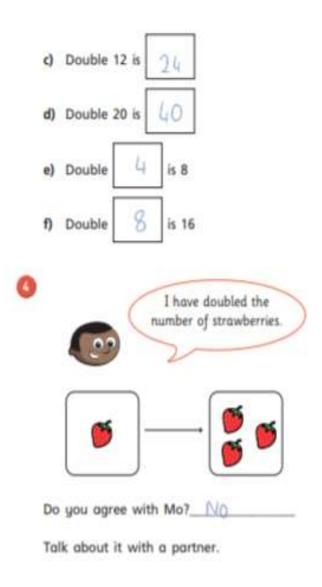
Maths Lesson 3 - Answers Make doubles d) Complete the sentences. Use the pictures to help you. **a**) 20 2 Double 1 is b) Double 2 is 15 c) ... ::: 8 Double ΪS



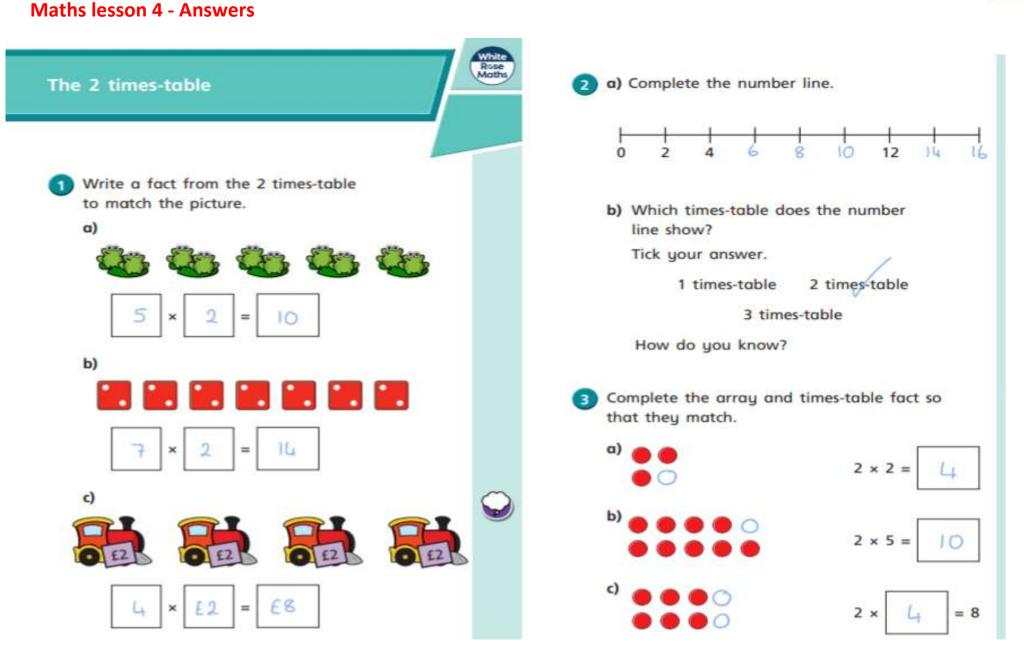
Match the doubles to the additions.



Fill in the gaps. a) Double 15 is 30 22 b) Double 11 is

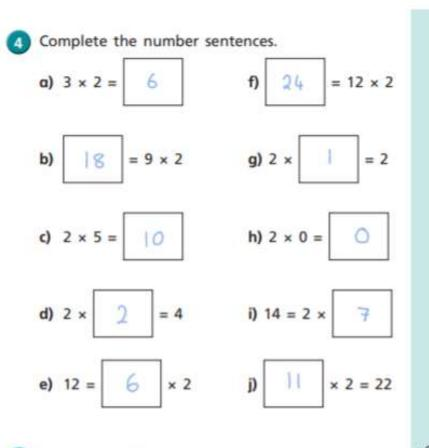












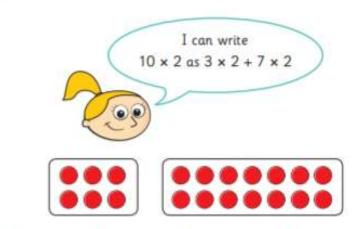
5 Teddy has £8

Rosie has twice as much money as Teddy. How much money does Rosie have?

Rosie has £ 16

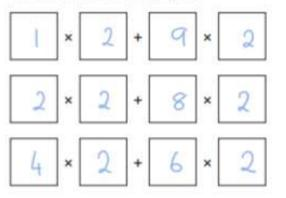






Find three more ways that you can write 10×2

Use counters to help you.



Compare answers with a partner.



Maths lesson 5 - Answers

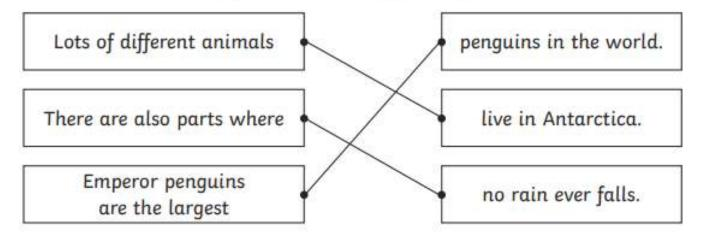
086201

Ultimate Times Table Challenge Answers

2 × 2 = 4	4 × 2 = 8	8 × 5 = 40	3 × 10 - 30	5 × 6 = 30	12 × 2 = 24
10 × 4 - 40	2 × 8 = 16	12 × 10 = 120	5 × 5 = 25	9 × 2 = 18	3 × 5 = 15
6 × 10 = 60	7 × 2 = 14	8 × 10 - 80	5 × 10 - 50	1 × 2 = 2	9 × 10 = 90
11 × 2 = 22	6 × 2 = 12	5 × 1 = 5	0 × 2 = 0	10 × 2 = 20	11 × 5 = 55
3 × 2 = 6	5 × 0 - 0	2 × 4 = 8	5 × 4 = 20	0 × 10 = 0	7 × 5 = 35
2 × 1 - 2	6 × 5 = 30	10 × 9 = 90	2 * 9 = 18	2 × 7 = 14	5 × 9 = 45
5 × 3 = 15	5 × 2 = 10	10 × 12 = 120	2 × 10 = 20	10 × 11 = 110	4 × 5 = 20
10 × 1 - 10	5 × 8 - 40	5 × 7 = 35	2 × 11 = 22	5 × 11 - 55	8 × 2 = 16
9 × 5 = 45	2 × 6 = 12	1 × 5 = 5	1 × 10 = 10	2 × 3 = 6	2 × 12 = 24
10 × 5 = 50	4 × 10 - 40	10 × 0 - 0	2 × 5 = 10	10 × 7 - 70	12 × 5 = 60
11 = 10 = 110	10 × 6 = 60	5 × 12 = 60	10 × 10 = 100	10 × 3 = 30	10 × 8 - 80
7 = 10 - 70	12 × 10 = 120	2 = 3 = 6	12 × 5 = 60	10 × 12 = 120	4 × 10 = 40
5 × 5 = 25	9 × 2 = 18	3 × 5 = 15	10 × 10 - 100	5 × 0 = 0	10 × 1 - 10
2 = 8 = 16	7 × 2 = 14	5 × 6 = 30	6 × 3 = 18	12 × 10 - 120	1 × 5 - 5

English Lesson 1 – Answers

- 1. What is a continent? Tick one.
 - 0
 - a large country
 - \odot
- a large solid area of land
 -) a place covered in ice
- 2. How big is Antarctica? Tick one.
 - ✓ 50 times the size of the UK
 - 50 times the size of the USA
 - 2 times the size of the UK
- 3. Why have the animals in Antarctica developed special features? To help them to survive in very cold temperatures.
- 4. Draw a line to match up the boxes to complete the sentences.



5. Complete this sentence.

Antarctica is the **coldest** place on Earth.

sunniest warmest coldest



Reading for Productivity: Lesson 1 – History

Answers:

- 1. Robert Falcon Scott and Roald Amundsen
- 2. Another team from Norway had arrived before him.
- **3. Exhaustion**
- 4. False/False/True
- 5. Examples of the qualities- brave, adventurous, strong, fit, inquisitive

Reading for Productivity: Lesson 2 – Geography

Answers:

- 1. Number the oceans 4, 2, 3, 5 and 1
- 2. Black
- 3. Humans and fish
- 4. freezing

Reading for Productivity: Lesson 3 – RE

Answers:

- 1. 1000 Years ago
- 2. Stone
- 3. Sing, worship, funeral, marriage or to celebrate a birth
- 4. To be social and become part of a group
- 5. To make friend



Reading for Productivity: Lesson 4 – PSHCE

Answers:

- **1.** Thinking or acting in a positive way about yourself and others
- 2. Being on time/follow the rules/ being fair/punctual/respect/trust
- **3.** Have respect for others feelings, wishes and rights
- 4. List a way you show respect in school- any answer is acceptable

